

#### CONTENTS

03 Know Hau!

04 Indoor stalls

Derby/ Equipe/ Partner


16 Partition walls

# CRAFTSMANSHIP AND EXPERTISE IN DESIGNING HORSE STABLES

We attend to your challenges and find the perfect concept to keep your horses. Elegant and safe stalls are just as important to us as innovative approaches, such as our HAU 2- Point Safety Lock. Our Know Hau lies in the detail!


HAU. IT WORKS!

We manufacture our stalls in widths and depths that fit your stable



#### HAU 2- POINT SAFETY LOCK

The convenient one-hand operation locks two latching bolts at the same time. Thus, the door also locks at the bottom.



### STAINLESS STEEL CLAPS HANDLE

Our handle ensures convenient operation of the stall doors both from the stall and the aisle.



#### HINGES

All our swing doors come with particularly compact, adjustable hinges.

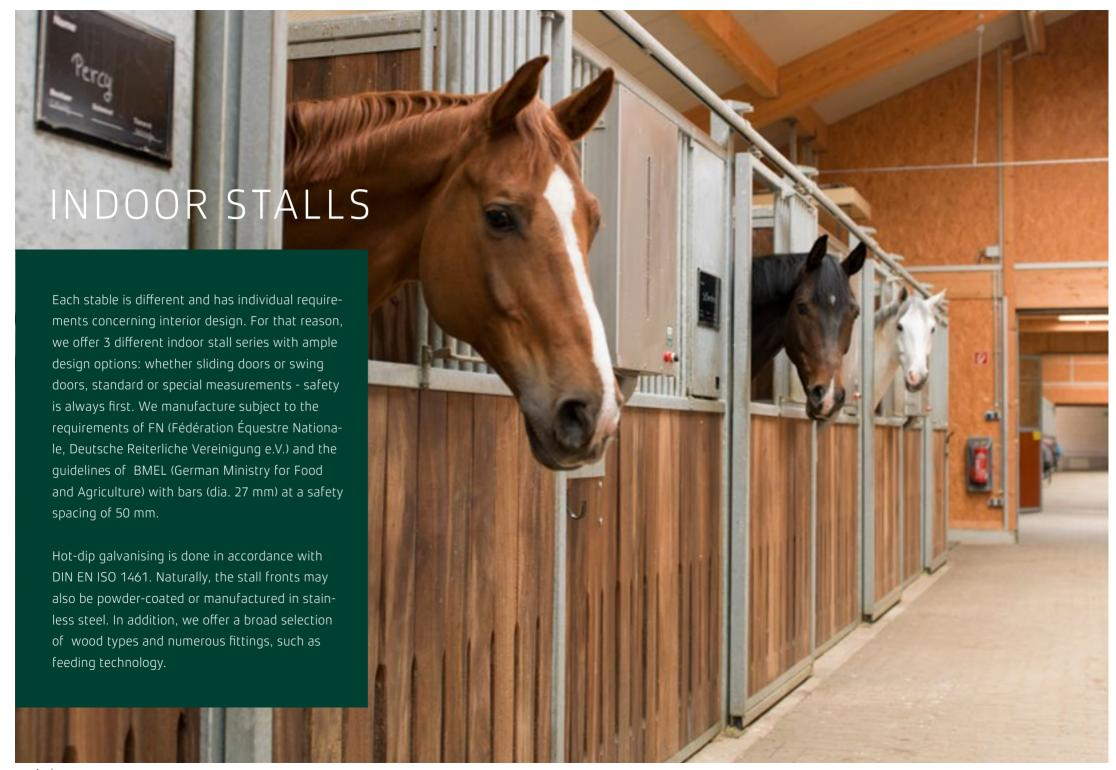


## HORIZONTAL TUBING IN PARTITION WALLS

To avoid injuries, our partition wall grates are designed with an additional horizontal tube at the top.

## DOUBLE-WALLED U-SHAPED SECTIONS

For even greater safety, we manufacture all our partition walls with doublewalled U-shaped sections.



#### DERBY

The functional classic with sliding doors.

Whether in straight standard design or with arches - we always use our proven sliding door technology.

The space-saving sliding door travels on two large and smoothly running rollers on a hot-dip galvanised C-rail. Our Derby doors come in widths of up to 161 cm and heights of more than 251 cm below the C-rail!

#### **EQUIPE**

The versatile swing door series.

Whether closed, with complex curves or reduced grating - the heart of all our Equipe-swing doors is a proprietary development: our HAU 2-point safety lock.

The convenient one-hand operation locks the door above and below at the same time and thus warrants for perfect safety. Thus, a separately operated night-time latch is no longer necessary. Due to a stainless steel claps handle, the stall door may be operated both from the aisle and the stall. Moreover, our swing doors come with particularly compact, adjustable hinges.

#### PARTNER

The medium-height solution.

Due to its open design, this model allows for ample contact between man and horse as well as between the horses.

The stalls are available with swing or sliding doors. Obviously, they all come with the technical features of the Equipe or Derby-series.




































#### DERBY

The functional stall classic with sliding doors










































## PARTITION WALLS SWIVELLING / SLIDE-OUT:


Other than standard design-products, our variable models are manufactured with a welded frame. Swivelling or slide-out partition walls are used to facilitate processes, speed-up assembly and disassembly, and offer variable use.

The slide-out partition walls travel on a guide rail and swivelling partition walls come with hinges and can be folded. In case of both versions a hardwood manure plank is attached below.















#### MORE OF OUR AWARD-WINNING PRODUCTS







All our products can be found on our website:

www.HAU-HORSESTALLS.COM

HAU GmbH & Co. KG
Benzstrasse 3
73491 Neuler
Germany
Phone +49 7961-9113-0
Fax +49 7961-9113-44
info@hau-horsestalls.com
www.hau-horsestalls.com